Rod Microscope SM



The Rod Microscope SM is a multifarious testing device, that is useful where magnifying glass enlargements are inadequate.



The Rod Microscope SM

is placed directly on the item to be examined. There are hardly any limitations on the possible uses of this small precision instrument. Through the use of standardized and exchangeable microscope lenses, the device can be adapted to the most diverse requirements.

Three different stand variants are available:



With light transmissive base stand as SM.



With battery lighting as SMB.



With battery lighting and small base stand as SM-HP25 and SM-HP50 for hardness testing.

Application

The basic model with 80x magnification is used in the printing (checking the half-tone dots with test film RPP), the electronic (pc-board production) and textile industry (thread count), just as in many other sectors of material testing.

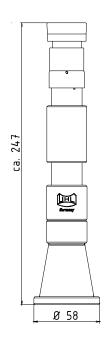
Design

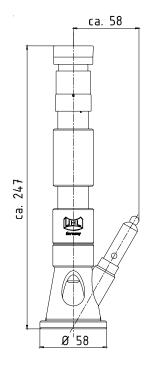
Focussing by height adjustable tube with knurled ring, stable light-transmissive base stand or base stand with battery lighting. The mineral glass plate in the base is exchangeable.

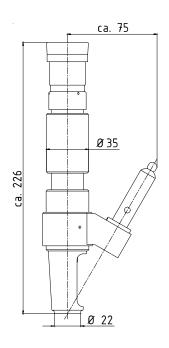
Accessories

Transport box; battery lamp with LED

Dimensions:









Rod Microscopes **without graticule** will be equipped with high-quality eye-pieces from our standard microscope modular component system.

The possible total magnifications are **25x**, **50x**, **80x** and **100x** (only without battery lamp).



Eye-pieces WF10XL and WF15XL

The usage of measuring eye-pieces with integrated graticule enables magnifications of 25x and 50x.

25x magnifiaction:

measuring range 4 mm 1 scale division = 0.04 mm

50x magnifiaction:

measuring range 2 mm 1 scale division = 0.02 mm

graticule for hardness testing

25x magnifiaction:

measuring range 7 mm 1 scale division = 0.05 mm

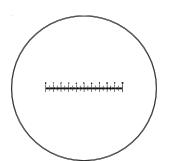
50x magnifiaction:


measuring range 3.5 mm 1 scale division = 0.025 mm

With the **graticule SM1** in the base stand the measurement of soft, nonmetallic products is possible as the graticule will be put directly on the measuring object at **80x** magnification.

80x and 100x magnification:

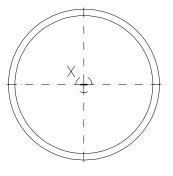
measuring range 2 mm 1 scale division = 0.01 mm







Measuring eye-pieces **WF10XL/M**







Possible applications for 25x magnification



textile fabric



half-tone dots of a color print



capilliary of a spinneret



Walter Uhl Loherstraße 7 D-35614 Aßlar

Tel. (0 64 41) 8 86 03 Fax (0 64 41) 8 57 18

www.walteruhl.com

Order numbers and technical data

total magnification

| Rod Microscopes without graticule | 25x | 50x | 80x | 100x |
|-----------------------------------|-----------------------|-----------------------|-----------------------|-----------------------|
| order number: | SMD25 | SMD50 | SMD80 | SMD100 |
| | eye-piece: WF10XL | eye-piece: WF10XL | eye-piece: WF15XL | eye-piece: WF20XL |
| light transmissive | lens: OP1-A03 | lens: OP1-A06 | lens: OP1-A06 | lens: OP1-A06 |
| base stand | field of view: 6.5 mm | field of view: 3.1 mm | field of view: 3.1 mm | field of view: 1.7 mm |
| order number: | SMBD25 | SMBD50 | SMBD80 | |
| | eye-piece: WF10XL | eye-piece: WF10XL | eye-piece: WF15XL | |
| base stand | lens: OP1-A03 | lens: OP1-A06 | lens: OP1-A06 | |
| with battery lighting | field of view: 6.5 mm | field of view: 3.1 mm | field of view: 3.1 mm | |

total magnification

| Rod Microscopes with graticule | 25x | 50x | 80x | 100x |
|--------------------------------|-------------------------------|----------------------------------|--------------------------|--------------------------|
| order number: | SM25 | SM50 | SMD80 + SM1 | SMD100 + SM1 |
| | eye-piece: WF10XL/M | eye-piece: WF10XL/M | eye-piece: WF15XL | eye-piece: WF20XL |
| light transmissive | lens: OP1-A03 | lens: OP1-A06 | lens: OP1-A06 | lens: OP1-A06 |
| base stand | field of view: 6 mm | field of view: 3 mm | field of view: 3.1 mm | field of view: 1.7 mm |
| | graticule: 4 mm 100 x 0.04 mm | graticule: 2 mm 100 x 0,02 mm | graticule in base stand* | graticule in base stand* |
| order number: | SMB25 | SMB50 | SMBD80 + SM1 | |
| | eye-piece: WF10XL/M | eye-piece: WF10XL/M | eye-piece: WF15XL | |
| base stand | lens: OP1-A03 | lens: OP1-A06 | lens: OP1-A06 | |
| with battery lighting | field of view: 6 mm | field of view: 3 mm | field of view: 3.1 mm | |
| | graticule: 4 mm 100 x 0.04 mm | graticule: 2 mm 100 x 0.02 mm | graticule in base stand* | |
| order number: | SM-HP25 | SM-HP50 | | • |
| | eye-piece: WF10XL/HP | eye-piece: WF10XL/HP | | |
| small base stand | lens: OP1-A03 | lens: OP1-AL05 | | |
| with battery lighting | field of view: 9 mm | field of view: 4,5 mm | | |
| for hardness testing | graticule: 7 mm 140 x 0.05 mm | graticule: 3,5 mm 140 x 0.025 mm | | |

 $^{^{\}star}$ Only usable on soft, nonmetallic surfaces. Graticule: 2 mm 200 x 0.01 mm

